

# **ISEE Upper Level for Sally Student**

# Big Picture — Your Scores, Practice History, and Trends

## Performance Summary

	Verbal	Quantitative	Reading	Mathematics
2012-05-01	904	929	934	931
Points to Perfect	31	11	6	9
Maximum Points	935	940	940	940

## **Practice Summary**

	Verbal	Quantitative	Reading	Mathematics
2012-05-01 SEE Upper Level Exam-2011-	904	929	934	931
Best	904	929	934	931

### **Instruction Notes**

Practice, Focus, Achieve.

#### Abbreviations you may find and notes about this report

#### Abbreviation

SC - Sentence Completion

V - Verbal Reasoning

Q - Quantative Reasoning

R - Reading Comprehension

M - Mathematics Achievement

#### General

Difficulty Level - On "By Difficulty" Graphs: 1 is easiest and 5 is most difficulty.

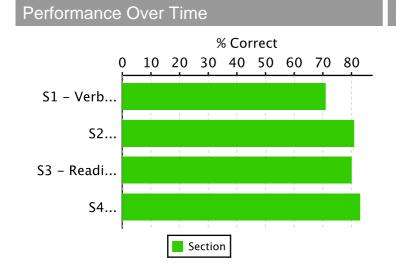
#### Scoring


Scores - Currently Percentile, Quartile or Stanine calculation are not avialable.

Final Score - Calculation of scaled scores are approximate.



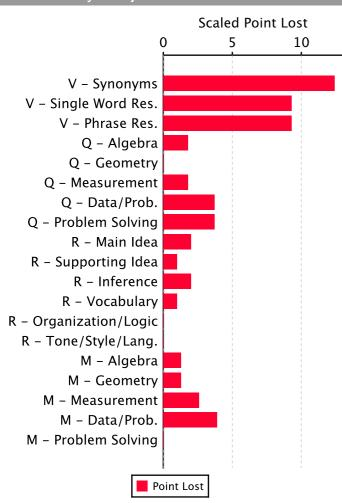
# **Current Test Analysis — ISEE Upper Level**

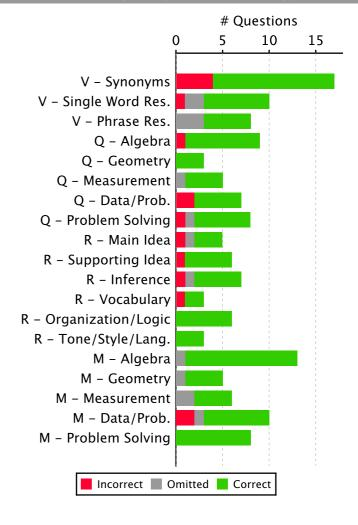




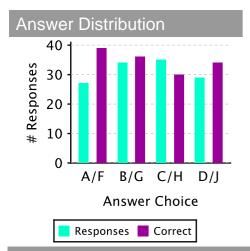
### Point Lost By Subject and Question

## Performance By Subject Question Type









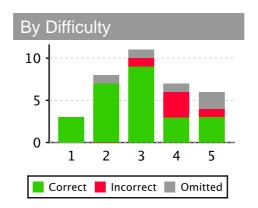
# Subject Area & Question Type Analysis

uestion Type	Correct	Wrong	Omit	Total	%Correct	Scaled Score	Approx. Percentile	Point Cost
Verbal Reasoning	25	5	5	35	71%	904		31
Synonyms	13	4	0	17	76%			12.4
Single Word Response	7	1	2	10	70%			9.3
Phrase Response	5	0	3	8	62%			9.3
Quantitative Reasoning	26	4	2	32	81%	929		11
Algebra Concepts	8	1	0	9	89%			1.8
Geometry	3	0	0	3	100%			0.0
Measurement	4	0	1	5	80%			1.8
Data Analysis and Probabiliy	5	2	0	7	71%			3.7
Problem Solving	6	1	1	8	75%			3.7
Reading Comprehension	24	4	2	30	80%	934		6
Main Idea	3	1	1	5	60%			2.0
Supporting Ideas	5	1	0	6	83%			1.0
Inference	5	1	1	7	71%			2.0
Vocabulary	2	1	0	3	67%			1.0
Organization / Logic	6	0	0	6	100%			0.0
Tone/Style/Figurative Language	3	0	0	3	100%			0.0
Mathematics	35	2	5	42	83%	931		9
Algebra Concepts	12	0	1	13	92%			1.3
Geometry	4	0	1	5	80%			1.3
Measurement	4	0	2	6	67%			2.6
Data Analysis and Probabiliy	7	2	1	10	70%			3.9
Problem Solving	8	0	0	8	100%			0.0



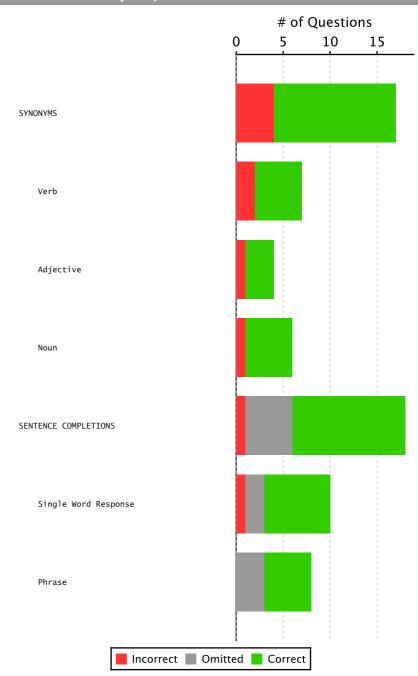
# **Section Summary — Verbal Reasoning**

Summary	
Your Score:	904
Percentile:	
Correct:	25
Incorrect:	5
Omitted:	5
Raw Points:	25.0
% Correct:	71%



# Responses Performance By Topic

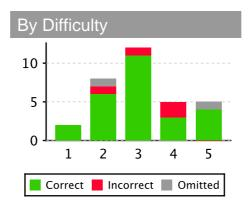
Question	Correct Answer	Response	Difficulty	Category				
S1 - Verbal Reasoning								
1	Α	+	1	Synonyms	Adjective			
2	D	+	2	Synonyms	Noun			
3	D	+	2	Synonyms	Noun			
4	С	+	2	Synonyms	Noun			
5	D	+	3	Synonyms	Verb			
6	Α	+	3	Synonyms	Noun			
7	В	+	2	Synonyms	Noun			
8	В	С	4	Synonyms	Adjective			
9	D	+	4	Synonyms	Adjective			
10	Α	В	4	Synonyms	Verb			
11	D	+	3	Synonyms	Verb			
12	Α	+	3	Synonyms	Verb			
13	D	+	4	Synonyms	Verb			
14	Α	В	4	Synonyms	Verb			
15	Α	В	5	Synonyms	Noun			
16	C	+	5	Synonyms	Adjective			
17	C	+	5	Synonyms	Verb			
18	D	+	1	Single Word Res.	Single Word Response			
19	Α		2	Single Word Res.	Single Word Response			
20	С		3	Single Word	Single Word Response			
21	Α	+	2	Res. Single Word	Single Word Response			
22	D	+	3	Res. Single Word	Single Word Response			
23	В	+	4	Res. Single Word	Single Word Response			
				Res.				
24	D	+	3	Single Word Res.	Single Word Response			
25	D	+	3	Single Word Res.	Single Word Response			
26	Α	В	3	Single Word	Single Word Response			
27	С	+	5	Single Word Res.	Single Word Response			
28	В	+	1	Phrase Res.	Phrase			
29	A	+	2	Phrase Res.	Phrase			
30	В	+	2	Phrase Res.	Phrase			
31	С	+	3	Phrase Res.	Phrase			
32	Α	+	3	Phrase Res.	Phrase			
33	D		4	Phrase Res.	Phrase			
34	Α		5	Phrase Res.	Phrase			
35	Α		5	Phrase Res.	Phrase			





# **Section Summary — Quantitative Reasoning**

Summary	
Your Score:	929
Percentile:	
Correct:	26
Incorrect:	4
Omitted:	2
Raw Points:	26.0
% Correct:	81%



## Responses

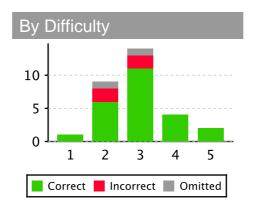
Question	correct	Answer	Response	Difficulty	Category
----------	---------	--------	----------	------------	----------

	_	_		-	-	0	
	0.		_				
ı	52	- 2	Quan	titativ	е н	Reasonin	ıg
	1	Α		+	1	Algebra	Quantitative Reasoning
	2	В		+	2	Algebra	Quantitative Reasoning
	3	Α		+	2	Problem	Quantitative Reasoning
						Solving	· ·
4	4	D		+	3		Quantitative Reasoning
	5	В		+	2	Algebra	Quantitative Reasoning
	6	С		+	2	Data/Prob.	Quantitative Reasoning
	7	С		+	4		Quantitative Reasoning
	8	Α		+	3	Algebra	Quantitative Reasoning
1	9	В		+	3	Geometry	Quantitative Reasoning
	10	В		+	3	Problem	Quantitative Reasoning
				_	_	Solving	
	11	Α		В	3	Algebra	Quantitative Reasoning
	12	D		+	3	Data/Prob.	Quantitative Reasoning
	13	В		С	2	Data/Prob.	Quantitative Reasoning
	14	D		+	5	Data/Prob.	Quantitative Reasoning
	15	С		+	3	Problem	Quantitative Reasoning
	16	С			5	Solving Problem	Quantitative Reasoning
	10	C			o	Solvina	Quantitative Reasoning
	17	D		+	4		Quantitative Reasoning
	18	Ā		+	5	Geometry	Quantitative Reasoning
	19	c		+	1	Problem	Quantitative Reasoning
		-				Solvina	
	20	В			2		t Quantitative Reasoning
	21	С		+	2	Problem	Quantitative Reasoning
	~~	_			_	Solving	O contract of Bosonics
	22	В		+	3	Algebra	Quantitative Reasoning
	23	A D		+	2	Geometry	Quantitative Reasoning
	24	_		+	3		Quantitative Reasoning
	25	A		+	3	Algebra Problem	Quantitative Reasoning
1	26	В		+	3		Quantitative Reasoning
	27	Α		+	3	Solving Algebra	Quantitative Reasoning
	28	Ď		+	4	Algebra	Quantitative Reasoning
	20 29	c		+	5	Data/Prob.	Quantitative Reasoning
	30	A		В	4	Data/Prob.	Quantitative Reasoning
	31	B		+	5	Data/Prob.	Quantitative Reasoning
	32	В		C	4	Problem	Quantitative Reasoning
	-	-		•	7	Solvina	addition reasoning



# **Section Summary — Reading Comprehension**

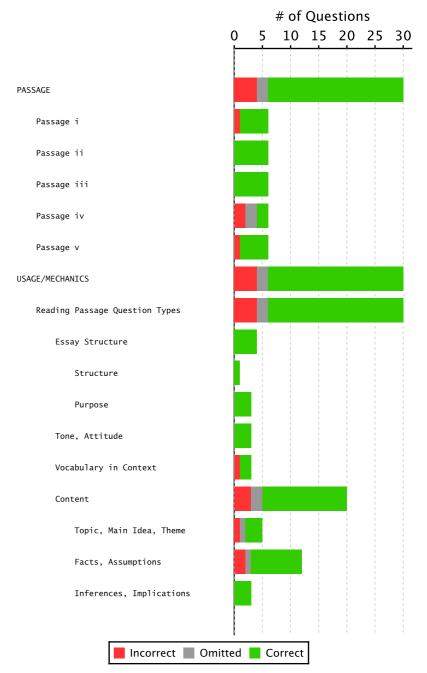
Summary	
Your Score:	934
Percentile:	
Correct:	24
Incorrect:	4
Omitted:	2
Raw Points:	24.0
% Correct:	80%



#### Responses

#### S3 - Reading Comprehension Topic, Main Idea, Theme, Passage i Vocabulary in Context, Passage i Facts, Assumptions, Passage i Main Idea Vocabulary Supporting Idea С 3 Supporting Facts, Assumptions, Passage i Inferences, Implications, Passage i 3 Inference Inference Facts, Assumptions, Passage i Main Idea Inference Topic, Main Idea, Theme, Passage ii Organization/L Structure, Passage ii Idea Inference Supporting Idea 2 Main Idea Topic, Main Idea, Theme, Passage iii Vocabulary Vocabulary in Context, Passage iii Organization/LFacts, Assumptions, Passage iii ogic 3 Supporting Facts, Assumptions, Passage iii ldea 2 Tone/Style/La Tone, Attitude, Passage iii 17 B ng. 3 Organization/LPurpose, Passage iii ogic 2 Main Idea Topic, Main Idea, Theme, Passage iv 3 Inference Facts, Assumptions, Passage iv 2 Supporting Facts, Assumptions, Passage iv Idea 4 Organization/LPurpose, Passage iv 23 B ogic 4 Organization/LFacts, Assumptions, Passage iv 24 C ogic 2 Main Idea Topic, Main Idea, Theme, Passage v 3 Tone/Style/La Tone, Attitude, Passage v ng. Inference Inferences, Implications, Passage v Tone/Style/La Facts, Assumptions, Passage v ng. 5 Organization/LPurpose, Passage v ogic Vocabulary Vocabulary in Context, Passage v

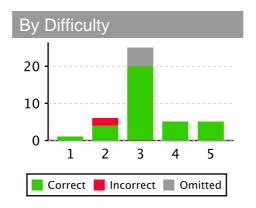
### Performance By Topic





# **Section Summary — Mathematics**

Summary	
Your Score:	931
Percentile:	
Correct:	35
Incorrect:	2
Omitted:	5
Raw Points:	35.0
% Correct:	83%



#### Responses

#### S4 - Mathematics Data/Prob. Problem Scientific Notation 3 Fractions Α Simple Solving Algebra Problem Solving Data/Prob В Radicals Algebra Data/Prob. Data/Prob. Word Problems Arithmetic Mean (Average) Mode Remainders, Factors, Multiples 10 11 12 B A D Solving Algebra 13 14 15 16 17 18 19 20 21 22 23 24 Simplification, Distributing, Factoring, Simplification, Distributing, Factoring Word Problems Quadrilaterals Permutations & Combinations Graphs Absolute-Value Equations Solving Data/Prob. 25 26 27 28 Arithmetic Mean (Average) Data/Prob. Probability Measurement Rate 29 30 31 В Ratios & Proportions Measurer Problem Solving Measure Radicals Measurement Volume 34 35 36 37 38 39 40 Radicals Algebra Geometry Number Line Algebra Data/Prob. Problem Solving Problem Solving Measurement Binomials & Quadratic Equations 41 A 5 42 A

## Performance By Topic

